



TC722

All-in-One 10G Transport Tester

Key Benefits

- 7" LCD touchscreen; professional, efficient UI experience
- Two 10Gbps SFP+ ports, two 10/100/1000Mbps RJ45 ports
- Dual ports can test different setups independently
- Complies with RFC 2544 standard Throughput, Latency, Frame Loss and Back-to-Back benchmarking
- Complies with ITU-T Y.1564 Service Activation Methodology (SAM) up to 10 independent streams
- Supports 3 VLAN tags (QinQ), 3 MPLS encapsulation labels, IPv6 protocol, runt and jumbo frame configuration
- Supports Terminal and Transparent Transmission test models
- Supports OTN, OTU-1, OTU-1e, OTU-1f, OTU-2, OTU-2e, OTU-2f test
- Supports SDH, STM-1, STM-4, STM-16, STM-64
- Supports remote clock synchronization, SyncE
- Supports optical power measurement
- Supports remote control
- Supports packet capturing



Product Overview

The TC722 is an all-in-one Transport Layer Tester released by Deviser to support full protocol testing at rates up to 10Gbps. The TC722 provides expert analysis for next-generation high-speed Metro and Carrier Transport networks, validating performance and connectivity while cutting OPEX and CAPEX. It is an efficient testing tool for service providers to satisfy client service level agreements (SLAs).

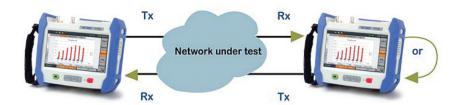
The TC722 is ideal for any transport testing task. It is fully equipped for Ethernet performance assessment; Metro Ethernet/SONET/SDH, and Mobile Backhaul installation, activation, or maintenance; point-to-point Ethernet access deployment; online trouble shooting for real-time information flow; and more. The tester supports multiple communication protocols to meet different testing requirements, including SyncE, E1/T1, SDH/SONET, and OTN.

Application Note

- Network engineering site installation and activation test
- Service providers can evaluate data transmission network performance with complete end-to-end testing
- PTN/IPRAN network configuring and performance testing
- Local, Metro Ethernet construction, deployment and maintenance
- Communication Teaching and Research

www.deviserinstruments.com



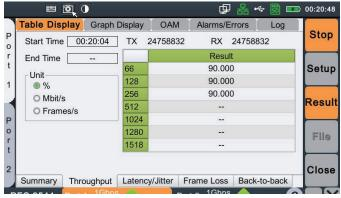


Common functions and operations:

The TC722 supports independent dual-port testing, allowing each port to conduct its own measurement. Functions include Ethernet RFC 2544, Y.1564, Traffic generation and monitoring, BERT, loopback, pass through mode, SDH BER, OTN BER, RTD, and APS main test functions - as well as ping, traceroute, HTTP, FTP and other auxiliary test functions.

Ethernet RFC 2544 measurement:

The RFC 2544 measurement function offers two modes: remote loopback and dual-sites. Use dual-sites mode to easily perform point-to-point symmetric and asymmetrical tests. The RFC 2544 application's test frame structure supports VLAN/QinQ/MPLS labels, and the maximum test rate can be matched to the line rate. For throughput measurements, users can freely define frame lengths once testing achieves up to eight different frame lengths.



RFC 2544 throughput measurement results

Ethernet BERT measurement:

The BERT measurement allows encapsulation testing on up to 4 layers. It supports VLAN/QinQ/MPLS label frame structures, eight PRBS (or user-defined) pattern bit error rate tests, and service interruption time tests. Encapsulate any test pattern into Ethernet frames in order to verify point-to-point characteristics on an Ethernet network, and insert bit errors or FCS errors during BERT Testing real-time. The BERT function also include reverse-pattern settings.



Ethernet BERT results. Click "Insert" to insert a specified number of bit/FCS errors.

Ethernet Y.1564 measurement

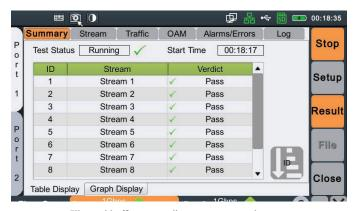
Test network service configurations and performance in accordance with ITU-T Y.1564 standards, easily verifying the network's achievement of SLA. The TC722 supports 10 traffic channels, which can be independently configured with different IP addresses, VLAN tags, MPLS labels, frame size, bandwidth, and more. It can also detect 0-CIR \ CIR-EIR \ overshot bandwidth, frame delay, frame jitter, frame loss rate, and frame out-of-order.

Ethernet traffic generation and monitoring function

With up to 10 independently configurable traffic channels, each channel can have its own MAC address, IP address, frame length, and header format. Traffic can be generated in multiple ways: constant speed, sudden mode, ladder mode, or incremental mode. The TC722 can simulate multi-service test environments for triple play test scenarios.

Intelligently discover and connect to devices, then remotely trigger a loopback state or verify QoS point-to-point performance. Get accurate readings on CRC error frames; jabber frames; runt frame signal loss alarm; optical power measurement; broadcast, unicast & multicast frames; pause frames; frame delay, jitter, and loss; and symbol error.





Ethernet traffic generation measurement screen

Ethernet Loopback

Up to 4 layers Smart Loopback function. This mode is divided into:

Transparent loopback:

All traffic is looped back

L2 loopback:

All traffic is looped back after switching MAC address

L2 full unicast loopback:

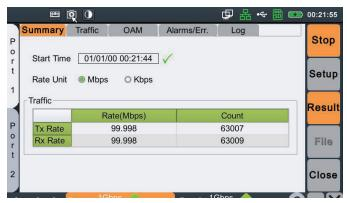
All unicast traffic is looped back after switching MAC address

L3 loopback:

All traffic is looped back after switching MAC address and IP address

L4 loopback:

All traffic is looped back after switching MAC address, IP address, and port.



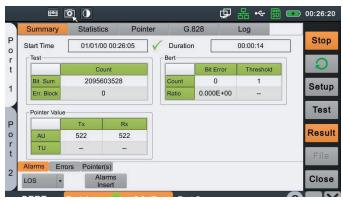
Ethernet Loopback measurement screen

Ethernet Passthrough Function

When the passthrough function is activated, the dual ports exchange data packets - those received by Port 1 are transmitted from Port 2, and vice versa - while the TC722 records send/ receive and transmission rate readings. This function aids online troubleshooting of live traffic among customers, service providers, and carriers.

SDH BERT Measurement

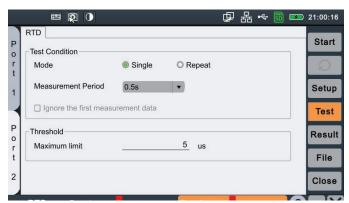
Designate either PRBS or fixed-sequence patterns as the payload. This tool supports c-12, c-3, c-4 to vc-4 multiplexing cascade, as well as four different rates: STM-1, STM-4, STM-16 and STM-64. Users can simulate real channels to complete basic error and alarm insertion, using the TC722 as the receiver to detect channel errors.



SDH Bert measurement screen

OTN RTD Measurements

The RTD test determines the network's Round Trip Delay and QoS information.

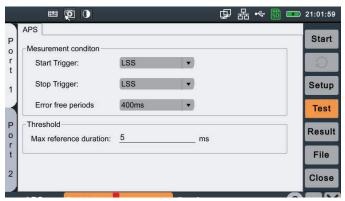


OTN RTD measurement screen



OTN APS Measurement

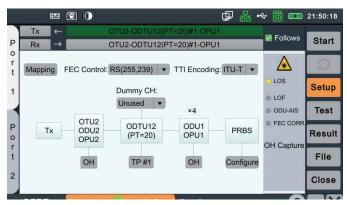
Directly test the device-switching function under various switching conditions, and conduct accurate measurements of the OTN networks automatic protection switching (APS) and service disruption time. The TC722 can simulate a real device to record and monitor an ITU-T G.709 linear network in real time.



OTN APS measurement screen

OTN BERT Measurement

Measure BER and FEC performance, and analyze OTU-1, OTU-1e, OTU-1f, OTU-2, OTU-2e, OTU-2f optical signals in accordance with ITU-T G.709. The instrument supports a variety of in-service and out-of-service tests, and can do single-error, error rate, or continuous insertion.



OTN BERT measuremenet screen.



			Specifications
		RFC 2544	Throughput, Delay, Delay Jitter, Frame loss, back to back
		Y.1564	Service configuration testing, service performance testing, supports up to 10 traffic channels
Ethernet Measurement		BERT	Supports L1-L4 BERT, insert error, frame error, PRBS, user-defined patterns
		Traffic generation and monitor	Supports up to 10 traffic channels for QoS and BER testing
		Smart Loopback	L1-L4
		Pass Through mode	Supported
		Delay measurement	Round Trip Delay
		SyncE	Support BITS, Ethernet line clock, internal high-stability clock source
		VLAN	3 layers VLAN (QinQ)
		MPLS	3 layers MPLS
		OAM	IEEE802.3 OAM
		IPv6	
2211			Supported
SDH measurement OTN measurement		BERT	Insert errors, detect error
		BERT	Insert errors, detect error
		RTD	Get network round trip delay and network QoS information
		APS	Automatic protection switching time and service interruption time test
Online help		Supported	
Recovery factory settings		Supported	
Name file in Chinese		Supported	
File format		PDF, CSV	
Configure file		Save personalized settings profile, can import and export	
Screen shot function		Supported	
Touch-screen soft keyboard input		Support	
Browser		Support	
Timing shutdown and sleep		Support	
Language		English, Chinese	
			General
Display		7" 800 × 480 dot-matrix TFT touchscreen	
Interface		USB2.0 × 2, USB power supply DC5V±0.05V@500mA	
		Others	
		MicroSD × 1, up to 32GB	
Storage		Internal 8GB Flash memory	
		USB port for external storage	
Battery		7.4V 5300mAh Battery, 39.22Wh Maximum 4 hours operating time	
Supported rates		10BaseT, 100BaseTX, 1000Base-T, 1000Base-FX, 10GBase-FX, STM-1, STM-4, STM-16, SM-64, OTU-1, OTU-1e, OTU-1f, OTU-2e, OTU-2f, 2.048M	
Supported standard		IEEE802.3, RFC 2544, RFC 3393, Y.1564, G.707, G.709	
Supported clock references		Internal high stability clock source, Ethernet line recovery clock, external clock (2.048Mbps, 1.544Mbps, 2.048MHz)	
Total power consumption		<12W	
. 5. a. porror cor	AC parameters	100-240V 600mA 50~60Hz	
Power Supply	DC parameters	12V 5A maximum	
	Total power	60W maximum	
Mechanical and Environmental			anical and Environmental
Dimensions (leng	gth × width × height)		
Weight		1.5kg (3.3 lbs)	
Operating Temperature Range		-10°C~+50°C	
Storage temperature range		-20°C~+70°C	
Relative humidity			
		0%-95% Non-condensing	
Battery Life		Over 3 hours	
Battery charge time		5 hours to full charge	

©2018 Deviser Instruments Incorporated. 780 Montague Expressway, Suite 701, San Jose, CA 95131. All rights reserved. Specifications subject to change without notice. All product and company names are trademarks of their respective corporations. Deviser Instruments manufacturing facilities are ISO 9001 certified. Do not reproduce, redistribute, or repost without written permission from Deviser Instruments. IC722 180702

